REVENUE 2013/2014

HEAD 1 Import and Export Duties

ITEM NO.	TITLE OF ITEM	REVENUE (PROVISIONAL) 2010/2011 \$	REVENUE (PROVISIONAL) 2011 / 2012 \$	ORIGINAL FORECASTED REVENUE 2012/2013 \$	FORECASTED REVENUE 2013/2014 \$	VARIANCE \$
23 CUSTOMS	S DEPARTMENT					
011100 Genera	al Import Duties	354,117,822	347,913,382	389,750,000	373,531,605	16,218,395-
012100 Export	t Duties	12,860,177	15,291,158	15,225,000	14,272,605	952,395-
SUB-TOTAL	CUSTOMS DEPARTMENT	366,977,999	363,204,540	404,975,000	387,804,210	17,170,790-

HEAD 1 Import and Export Duties



TTENA		REVENUE (PROVISIONAL)	REVENUE (PROVISIONAL)	ORIGINAL FORECASTED REVENUE	FORECASTED REVENUE	
ITEM NO.	TITLE OF ITEM	2010/2011 \$	2011/2012 \$	2012/2013 \$	2013/2014 \$	VARIANCE \$
TOTAI	L FOR Import and Export Duties	366,977,999	363,204,540	404,975,000	387,804,210	17,170,790-

GENERAL IMPORT DUTIES

General Import Duties account for approximately 33% of total revenue.

The ports of entry collecting the largest volume of revenue are New

Providence, followed by Freeport, Grand Bahama and Marsh Harbour, Abaco.

EXPORT DUTIES

Export Duties are collected on goods manufactured locally for export. These

goods consist mainly of spirits and beer.

NET INCREASE 17,170,790-

ITEM NO.	TITLE OF ITEM	REVENUE (PROVISIONAL) 2010/2011 \$	REVENUE (PROVISIONAL) 2011/2012 \$	ORIGINAL FORECASTED REVENUE 2012/2013 \$	FORECASTED REVENUE 2013/2014 \$	VARIANCE \$
23 CUSTOM 021100 Excise	S DEPARTMENT Taxes	253,718,894	331,291,179	358,100,000	272,320,000	85,780,000-
SUB-TOTAL	CUSTOMS DEPARTMENT	253,718,894	331,291,179	358,100,000	272,320,000	85,780,000-

HEAD 2 Excise Tax



HEAD	2	Excise Tax
------	---	------------

ITEM NO.	TITLE OF ITEM	REVENUE (PROVISIONAL) 2010/2011 \$	REVENUE (PROVISIONAL) 2011 / 2012 \$	ORIGINAL FORECASTED REVENUE 2012/2013 \$	FORECASTED REVENUE 2013 / 2014 \$	VARIANCE \$
TOTAL	FOR Excise Tax	253,718,894	331,291,179	358,100,000	272,320,000	85,780,000-

EXCISE TAX

An excise tax is levied on selected products which include motor vehicles

and parts, petroleum and tobacco products.

NET INCREASE 85,780,000-

HEAD 3 Property Tax



ITEM NO.	TITLE OF ITEM	REVENUE (PROVISIONAL) 2010/2011 \$	REVENUE (PROVISIONAL) 2011 / 2012 \$	ORIGINAL FORECASTED REVENUE 2012/ 2013 \$	FORECASTED REVENUE 2013/2014 \$	VARIANCE \$
21 MINISTI	RY OF FINANCE					
	mercial Property Tax	47,080,187	48,710,252	60,700,100	52,631,145	8,068,955-
032100 Own	ner Occupied Property Tax	20,854,339	24,213,953	28,765,435	28,792,720	27,285
033100 Fore	ign Owned Undeveloped Property Tax	24,180,542	22,300,749	27,250,000	29,189,170	1,939,170
SUB-TOTAL	MINISTRY OF FINANCE	92,115,068	95,224,954	116,715,535	110,613,035	6,102,500-

HEAD 3 Property Tax

ITEM NO.	TITLE OF ITEM	REVENUE (PROVISIONAL) 2010/2011 \$	REVENUE (PROVISIONAL) 2011/2012 \$	ORIGINAL FORECASTED REVENUE 2012/2013 \$	FORECASTED REVENUE 2013/2014 \$	VARIANCE \$
TOTAL	FOR Property Tax	92,115,068	95,224,954	116,715,535	110,613,035	6,102,500-

PROPERTY TAX

Property tax is collected on properties throughout The Bahamas. No taxes

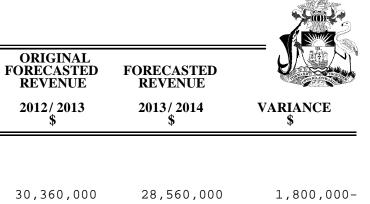
are levied on Bahamian owned properties in the Family Islands, and

undeveloped Bahamian owned properties in New Providence.

Owner-occupied properties valued under \$250,000 are exempted.

NET INCREASE 6,102,500-

HEAD 4 Motor Vehicle



ITEM		REVENUE (PROVISIONAL)	REVENUE (PROVISIONAL)	FORECASTED REVENUE	FORECASTED REVENUE	
NO.	TITLE OF ITEM	2010 / 2011 \$	2011/2012 \$	2012/2013 \$	2013/2014 \$	VARIANCE \$
54 DEPARTM	IENT OF ROAD TRAFFIC					
041100 Motor	Vehicle Licenses	26,627,792	28,364,259	30,360,000	28,560,000	1,800,000-
042100 Driver	Licence	3,268,943	2,723,263	3,859,430	3,162,000	697,430-
043100 Motor	Vehicle Inspection Fees	5,874,766	6,003,274	6,247,500	6,497,155	249,655
044100 Other I	Licenses	566,230	786,805	610,000	633,790	23,790
045100 New Li	icence Plates	161,058	136,078	191,730	199,210	7,480
046100 Franch	ise Fee - Road Traffic	274,845	272,298	280,700	291,650	10,950
SUB-TOTAL DEPARTMENT OF ROAD TRAFFIC		36,773,634	38,285,977	41,549,360	39,343,805	2,205,555-

HEAD 4 Motor Vehicle

ITEM NO.	TITLE OF ITEM	REVENUE (PROVISIONAL) 2010/2011 \$	REVENUE (PROVISIONAL) 2011 / 2012 \$	ORIGINAL FORECASTED REVENUE 2012/2013 \$	FORECASTED REVENUE 2013/2014 \$	VARIANCE \$
TOTAL F	OR Motor Vehicle	36,773,634	38,285,977	41,549,360	39,343,805	2,205,555-

MOTOR VEHICLE TAX

The Road Traffic Department issues a one or three years driver's photo

licence. Most persons are now electing to renew the licences for a three-

year period.

NET INCREASE 2,205,555-

ITEM		REVENUE (PROVISIONAL)	REVENUE (PROVISIONAL)	ORIGINAL FORECASTED REVENUE	FORECASTED REVENUE	
NO.	TITLE OF ITEM	2010/2011 \$	2011/2012 \$	2012/2013 \$	2013/2014 \$	VARIANCE \$
21 MINISTRY	Y OF FINANCE					
051100 Casino	o Tax	14,226,862	10,624,208	12,500,000	12,011,000	489,000-
SUB-TOTAL	MINISTRY OF FINANCE	14,226,862	10,624,208	12,500,000	12,011,000	489,000-
05 HEADS NO	OT REPEATED					
059999 Items	not Repeated	3,662,410	0	0	0	0
SUB-TOTAL	HEADS NOT REPEATED	3,662,410	0	0	0	0

HEAD 5 Gaming Tax



HEAD 5 Gaming Tax

ITEM NO.	TITLE OF ITEM	REVENUE (PROVISIONAL) 2010/2011 \$	REVENUE (PROVISIONAL) 2011/2012 \$	ORIGINAL FORECASTED REVENUE 2012/2013 \$	FORECASTED REVENUE 2013/2014 \$	VARIANCE \$
TOTAL	FOR Gaming Tax	17,889,272	10,624,208	12,500,000	12,011,000	489,000-

CASINO TAX

Casino Tax is calculated on a basic rate in addition to a percentage of

winnings from each casino. The casino tax is now paid directly to the

Ministry of Finance and not to the Treasury.

NET INCREASE 489,000-

HEAD 6 Tourism Tax

ITEM		REVENUE (PROVISIONAL)	REVENUE (PROVISIONAL)	ORIGINAL FORECASTED REVENUE	FORECASTED REVENUE	
NO.	TITLE OF ITEM	2010 / 2011 \$	2011/2012 \$	2012/2013 \$	2013/2014 \$	VARIANCE \$
23 CUSTOMS DE	PARTMENT					
061100 Air Depart	ure Tax	33,096,962	36,560,899	40,500,000	41,653,620	1,153,620
061200 Sea Depart	ture Tax	68,944,885	64,542,453	73,500,000	67,156,745	6,343,255-
061300 Pleasure V	essels Departure Tax	427,042	469,693	493,500	484,245	9,255-
SUB-TOTAL CUS	STOMS DEPARTMENT	102,468,889	101,573,045	114,493,500	109,294,610	5,198,890-
67 MINISTRY OF	TOURISM					
063100 Hotel Gues	st Tax	40,899,227	43,334,231	45,100,000	42,591,425	2,508,575-
SUB-TOTAL MINISTRY OF TOURISM		40,899,227	43,334,231	45,100,000	42,591,425	2,508,575-
06 HEADS NOT F	REPEATED					
069999 Items not F	Repeated	693,125	267,037	0	0	0
SUB-TOTAL HEA	ADS NOT REPEATED	693,125	267,037	0	0	0

HEAD 6 Tourism Tax

ITEM NO.	TITLE OF ITEM	REVENUE (PROVISIONAL) 2010/2011 \$	REVENUE (PROVISIONAL) 2011/2012 \$	ORIGINAL FORECASTED REVENUE 2012/2013 \$	FORECASTED REVENUE 2013/2014 \$	VARIANCE \$
TOTAL F	OR Tourism Tax	144,061,241	145,174,313	159,593,500	151,886,035	7,707,465-

DEPARTURE TAX

A Departure tax of \$18.00 is levied on all sea passengers leaving

The Bahamas. Air Departure Tax is \$25.00 for all passengers leaving

The Bahamas. Passengers in transit and Diplomats are exempt.

HOTEL GUEST TAX

Hotel guest tax consists of a fee of 10% of the room's revenue for hotels that are not all-inclusive. For all-inclusive hotels a specific formula is used.

NET INCREASE 7,707,465-

ITEM		REVENUE (PROVISIONAL)	REVENUE (PROVISIONAL)	ORIGINAL FORECASTED REVENUE	FORECASTED REVENUE	
NO.	TITLE OF ITEM	2010/2011 \$	2011/2012 \$	2012/2013 \$	2013/2014 \$	VARIANCE \$
09 COURT OF	APPEAL					
073100 Stamp I	Duty - Court of Appeal	940	960	995	750	245-
SUB-TOTAL C	COURT OF APPEAL	940	960	995	750	245-
22 TREASURY	DEPARTMENT					
074110 Realty T	Fransactions under \$20,000	1,116,523	1,157,239	1,228,500	900,000	328,500-
074120 Realty T	Frans. between \$20,001-50,000	1,574,868	2,128,946	2,205,000	1,200,000	1,005,000-
074130 Realty T	Frans. between \$50,001-100,000	3,397,246	3,326,118	3,517,500	3,532,000	14,500
074140 Realty T	Γrans. between \$100,001-250,000	7,259,203	8,779,359	8,400,000	19,543,000	11,143,000
074150 Realty T	Fransactions over \$250,000	152,850,729	92,864,598	97,166,670	100,564,000	3,397,330
074210 Stamp T	Fax Bank	37,890,888	36,439,824	35,525,000	39,026,000	3,501,000
074230 Stamp T	Fax - Withdrawal Slips	6,876,400	10,824,227	4,500,000	6,989,000	2,489,000
074240 Stamp T	Tax - Cheques, Bank Receipts	7,669,982	1,472,782	8,000,000	6,465,000	1,535,000-
074250 Stamp T	Fax - Mortgages	35,658,931	15,933,240	15,000,000	7,500,000	7,500,000-
074260 Stamp T	Tax - Instruments & Bonds	130,035	106,741	115,500	111,000	4,500-
074270 Stamp T Adjustm	Tax - Company Charter/Capital nents	3,118,049	252,071	262,500	259,000	3,500-

HEAD 7 Stamp Tax

ITEM		REVENUE (PROVISIONAL)	REVENUE (PROVISIONAL)	ORIGINAL FORECASTED REVENUE	FORECASTED REVENUE	
ITEM NO.	TITLE OF ITEM	2010/2011 \$	2011/2012 \$	2012/2013 \$	2013/2014 \$	VARIANCE \$
22 TREASURY DE	CPARTMENT					
074280 Other Stam	p Tax	440,956	727,344	527,000	210,000	317,000-
SUB-TOTAL TRE	ASURY DEPARTMENT	257,983,810	174,012,489	176,447,670	186,299,000	9,851,330
23 CUSTOMS DEI	PARTMENT					
071200 Stamp Tax	- Exports	73,026	76,530	78,750	96,295	17,545
SUB-TOTAL CUS	TOMS DEPARTMENT	73,026	76,530	78,750	96,295	17,545
51 POST OFFICE	DEPARTMENT					
074220 Stamp Tax	- Post Office	19,283	28,257	21,020	15,500	5,520-
SUB-TOTAL POS	T OFFICE DEPARTMENT	19,283	28,257	21,020	15,500	5,520-
07 HEADS NOT R	EPEATED					
079999 Items not R	epeated	15,938,599	17,580,232	17,850,000	0	17,850,000-
SUB-TOTAL HEA	DS NOT REPEATED	15,938,599	17,580,232	17,850,000	0	17,850,000-

HEAD 7 Stamp Tax

		HEAD 7 Stamp Tax				
TTEM		REVENUE (PROVISIONAL)	REVENUE (PROVISIONAL)	ORIGINAL FORECASTED REVENUE	FORECASTED REVENUE	
ITEM NO.	TITLE OF ITEM	2010/2011 \$	2011/2012 \$	2012/2013 \$	2013/2014 \$	VARIANCE \$
TOTAL	FOR Stamp Tax	274,015,658	191,698,468	194,398,435	186,411,545	7,986,890-

STAMP TAX - REALTY TRANSACTIONS

Stamp tax is based on a scale with the highest rate being 10% for values

over \$100,000.

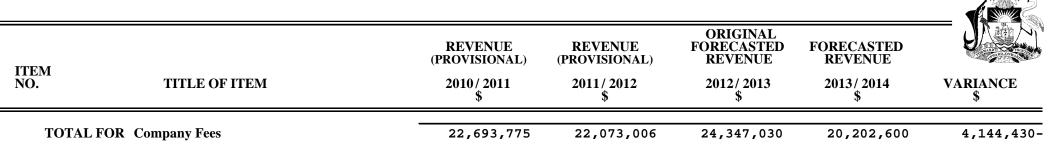
NET INCREASE 7,986,890R.

HEAD 8 Company Fees



ITEM		REVENUE (PROVISIONAL)	REVENUE (PROVISIONAL)	ORIGINAL FORECASTED REVENUE	FORECASTED REVENUE	
NO.	TITLE OF ITEM	2010/2011 \$	2011/2012 \$	2012/2013 \$	2013/2014 \$	VARIANCE \$
10 REC	GISTRAR-GENERAL'S DEPARTMENT					
081100	Foreign Company Registration	3,116	5,237	2,940	2,250	690-
081200	Foreign Company Annual Fees	1,975,612	1,870,639	1,939,200	1,528,700	410,500-
081300	Bahamian Company Registration	515,914	482,266	509,250	461,600	47,650-
081400	Bahamian Company Annual Fees	2,773,457	2,342,321	2,852,535	1,966,850	885,685-
081600	Foundation Fees (Documents)	106,515	109,947	120,750	143,400	22,650
081700	Segregated Accounts	68,990	84,030	78,785	71,150	7,635-
081800	Executive Entities Registration	0	0	0	2,400	2,400
081900	Executive Entities Fees	0	0	0	2,350	2,350
082100	IBC Registration Fees	1,359,048	1,416,997	1,459,500	1,429,240	30,260-
082200	IBC Continuation Fees	8,530	3,600	4,070	4,650	580
082300	IBC Annual Fees	15,882,593	15,757,969	17,380,000	14,590,010	2,789,990-
SUB-TO	OTAL REGISTRAR-GENERAL'S DEPARTMENT	22,693,775	22,073,006	24,347,030	20,202,600	4,144,430-

HEAD	8	Company Fees
------	---	---------------------



INTERNATIONAL BUSINESS COMPANIES

The standard IBC fees are annual fees of \$350 and incorporation fee of

\$300.

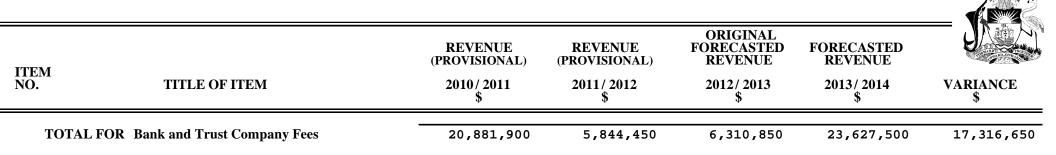
NET INCREASE 4,144,430-

HEAD 9 Bank and Trust Company Fees



ITEM NO.	TITLE OF ITEM	REVENUE (PROVISIONAL) 2010/2011 \$	REVENUE (PROVISIONAL) 2011/2012 \$	ORIGINAL FORECASTED REVENUE 2012/2013 \$	FORECASTED REVENUE 2013/2014 \$	VARIANCE \$
22 TREASU	RY DEPARTMENT					
095400 Bank	and Trust Company Fees	20,881,900	5,844,300	6,300,000	23,625,000	17,325,000
095500 Privat	te Trust Company Fees	0	150	10,850	2,500	8,350-
SUB-TOTAL	TREASURY DEPARTMENT	20,881,900	5,844,450	6,310,850	23,627,500	17,316,650

HEAD 9 Bank and Trust Company Fees



BANK AND TRUST FEES

Bank and Trust fees are based on an asset scale depending on the

category of licence issued by the Central Bank of The Bahamas.

NET INCREASE 17,316,650

HEAD	10	Insurance Company Fees
------	----	-------------------------------

ITEM NO.	TITLE OF ITEM	REVENUE (PROVISIONAL) 2010/2011 \$	REVENUE (PROVISIONAL) 2011/2012 \$	ORIGINAL FORECASTED REVENUE 2012/2013 \$	FORECASTED REVENUE 2013/2014 \$	VARIANCE \$
10 HEADS NO 109999 Items n	OT REPEATED not Repeated	11,962,812	0	0	0	0
SUB-TOTAL	HEADS NOT REPEATED	11,962,812	0	0	0	0

				ORIGINAL		
TTENA		REVENUE (PROVISIONAL)	REVENUE (PROVISIONAL)	FORECASTED REVENUE	FORECASTED REVENUE	
ITEM NO.	TITLE OF ITEM	2010 / 2011 \$	2011/2012 \$	2012/2013 \$	2013/2014 \$	VARIANCE \$
TOTA	AL FOR Insurance Company Fees	11,962,812	0	0	0	0

HEAD 10 Insurance Company Fees

NET INCREASE 0

HEAD 11 Other Taxes

	HEAD 11 Other Taxes				
ITEM	REVENUE (PROVISIONAL)	REVENUE (PROVISIONAL)	ORIGINAL FORECASTED REVENUE	FORECASTED REVENUE	
NO. TITLE OF ITEM	2010/2011 \$	2011/2012 \$	2012/2013 \$	2013/2014 \$	VARIANCE \$
14 OFFICE OF THE PRIME MINISTER					
113110 Immovable Property under \$20,000	59,345	51,749	57,750	33,675	24,075-
113120 Immovable Property between	57,525	32,500	36,750	64,400	27,650
\$20,000-50,000	- ,	,	,		
113130 Immovable Property between \$50,001-100,000	86,000	89,250	93,450	81,750	11,700-
113140 Immovable Property over \$100,000	306,125	343,000	378,000	302,000	76,000-
113200 Investment Incentive Tax	300	200	0	200	200
SUB-TOTAL OFFICE OF THE PRIME MINISTER	509,295	516,699	565,950	482,025	83,925-
49 MINISTRY OF FINANCIAL SERVICES					
113200 Investment Incentive Tax	0	0	0	1,500	1,500
SUB-TOTAL MINISTRY OF FINANCIAL SERVIC	2ES 0	0	0	1,500	1,500
68 THE GAMING BOARD					
117100 Casino Employment Applications	35,580	49,295	50,400	62,640	12,240
SUB-TOTAL THE GAMING BOARD	35,580	49,295	50,400	62,640	12,240

		REVENUE (PROVISIONAL)	REVENUE (PROVISIONAL)	ORIGINAL FORECASTED REVENUE	FORECASTED REVENUE	
ITEM NO.	TITLE OF ITEM	2010/2011 \$	2011/2012 \$	2012/2013 \$	2013/2014 \$	VARIANCE \$
TOTAL	FOR Other Taxes	544,875	565,994	616,350	546,165	70,185-

HEAD 11 Other Taxes

NET INCREASE 70,185-

R - 23





ITEM NO.	TITLE OF ITEM	REVENUE (PROVISIONAL) 2010/2011 \$	REVENUE (PROVISIONAL) 2011/2012 \$	ORIGINAL FORECASTED REVENUE 2012/2013 \$	FORECASTED REVENUE 2013/2014 \$	VARIANCE \$
07 OFFICE (OF THE ATTORNEY-GENERAL AND MINISTRY (OF LEGAL AFFAIRS				
191100 Notai	y Public Fees	164,195	154,400	168,000	148,305	19,695-
SUB-TOTAL	OFFICE OF THE ATTORNEY -GENERAL AND MINISTRY OF LEGAL	164,195	154,400	168,000	148,305	19,695-
08 JUDICIA	L DEPARTMENT					
191410 Trans	cript of Court Proceeds	10,183	9,224	8,925	10,900	1,975
191420 Fees	for Courts and Offices	922,621	986,322	1,417,500	1,015,410	402,090-
191430 Judic	al Fees and Services Charges	10,070	9,202	6,300	7,290	990
191440 Fees	- Case Copies	27,693	34,821	34,650	38,760	4,110
191451 Judic	ial Fines & Forfeitures	306,793	395,870	336,000	194,680	141,320-
SUB-TOTAL	JUDICIAL DEPARTMENT	1,277,360	1,435,439	1,803,375	1,267,040	536,335-
09 COURT (DF APPEAL					
191420 Fees	for Courts and Offices	95,360	100,009	99,750	79,980	19,770-
191440 Fees	- Case Copies	683	1,415	1,050	1,750	700
SUB-TOTAL	COURT OF APPEAL	96,043	101,424	100,800	81,730	19,070-

ITEM		REVENUE (PROVISIONAL)	REVENUE (PROVISIONAL)	ORIGINAL FORECASTED REVENUE	FORECASTED REVENUE	
NO.	TITLE OF ITEM	2010/2011 \$	2011/2012 \$	2012/2013 \$	2013/2014 \$	VARIANCE \$
10 REGIST	'RAR-GENERAL'S DEPARTMENT					
191310 Reg	istration - Deeds and Documents	960,735	854,788	918,750	751,890	166,860-
191320 Trac	de Marks & Patents	248,685	215,433	239,400	250,825	11,425
191330 Birt	hs, Deaths & Marriages	1,004,717	894,493	959,500	744,300	215,200-
191331 Mar	itime Marriages	0	0	0	72,150	72,150
191345 Cop	yright Fees	1,990	1,081	1,155	2,250	1,095
SUB-TOTAI	L REGISTRAR-GENERAL'S DEPARTMENT	2,216,127	1,965,795	2,118,805	1,821,415	297,390-
12 PARLIA	MENTARY REGISTRATION DEPARTMENT					
191350 Sale Mat	e of Election/Voter Registration erials	3,682	22,895	3,675	5,145	1,470
SUB-TOTAI	L PARLIAMENTARY REGISTRATION DEPARTMENT	3,682	22,895	3,675	5,145	1,470
13 MINIST	RY OF FOREIGN AFFAIRS & IMMIGRATION					
191100 Nota	ary Public Fees	256,011	242,451	262,500	234,065	28,435-
191360 Sale	e of Visas	577,114	534,072	556,500	585,940	29,440
191370 Fees	s - Passports	1,912,880	1,506,628	1,522,500	1,264,230	258,270-



ITEM NO.	TITLE OF ITEM	REVENUE (PROVISIONAL) 2010/2011 \$	REVENUE (PROVISIONAL) 2011/2012 \$	ORIGINAL FORECASTED REVENUE 2012/2013 \$	FORECASTED REVENUE 2013/2014 \$	VARIANCE \$
SUB-TOTAL	MINISTRY OF FOREIGN AFFAIRS & IMMIGRATION	2,746,005	2,283,151	2,341,500	2,084,235	257,265-
14 OFFICE C)F THE PRIME MINISTER					
197540 Mana	ging Agent Licence	3,050	1,650	1,735	1,075	660-
197550 Time	Sharing Occupancy Fee	40,025	74,525	78,750	43,700	35,050-
SUB-TOTAL	OFFICE OF THE PRIME MINISTER	43,075	76,175	80,485	44,775	35,710-
19 DEPARTN	MENT OF PHYSICAL PLANNING					
196100 Licen	ce to Quarry or Mine	950	600	790	750	40-
196200 Permi	it - Excavation or Landfill	7,900	4,650	5,775	5,100	675-
196300 Permi	it - Harvest Protected Trees	350	165	160	140	20-
SUB-TOTAL	DEPARTMENT OF PHYSICAL PLANNING	9,200	5,415	6,725	5,990	735-
20 DEPARTN	MENT OF LANDS & SURVEYS					
197820 Land	and Surveys Licence	28,454	98,297	40,000	40,000	0
SUB-TOTAL	DEPARTMENT OF LANDS & SURVEYS	28,454	98,297	40,000	40,000	0



		REVENUE (PROVISIONAL)	REVENUE (PROVISIONAL)	ORIGINAL FORECASTED REVENUE	FORECASTED REVENUE	
ITEM NO.	TITLE OF ITEM	2010/2011 \$	2011/2012 \$	2012/2013 \$	2013/2014 \$	VARIANCE \$
21 MINISTRY OF F	INANCE					
197110 Business Lice		55,775,729	77,376,482	94,050,000	122,366,000	28,316,000
197660 Communication	on levy	17,254,593	14,429,531	13,628,825	13,100,000	528,825-
SUB-TOTAL MINIS	STRY OF FINANCE	73,030,322	91,806,013	107,678,825	135,466,000	27,787,175
22 TREASURY DEP	ARTMENT					
192111 Refund Chequ	les	22,953	6,940	0	15,000	15,000
192112 Dishonoured	Cheques	1,251	695	685	2,000	1,315
192130 Contribution	Parl. Pension	132,663	134,089	138,375	130,000	8,375-
192140 Other Treasur	y Fees & Income	4,665,847	6,706,216	1,050,000	5,049,000	3,999,000
197910 Dog Licence		743	302	210	300	90
197930 Auctioneer's I	Licence	20	0	20	60	40
197940 Veterinary Lie	cence	28	12	30	30	0
SUB-TOTAL TREA	SURY DEPARTMENT	4,823,505	6,848,254	1,189,320	5,196,390	4,007,070



		REVENUE (PROVISIONAL)	REVENUE (PROVISIONAL)	ORIGINAL FORECASTED REVENUE	FORECASTED REVENUE	
ITEM NO.	TITLE OF ITEM	2010/2011 \$	2011/2012 \$	2012/2013 \$	2013/2014 \$	VARIANCE \$
23 CU	STOMS DEPARTMENT					
191452	Customs Fines & Forfeitures	260,850	242,122	315,115	257,870	57,245-
192220	Customs Warehouse Fees	168,267	32,096	171,985	25,000	146,985-
192221	Storage Fees	141,034	138,036	143,500	151,775	8,275
192230	Customs Inspection Fees	665,409	726,148	674,975	656,560	18,415-
192232	Customs Service Charge	355	502	2,970,000	4,056,570	1,086,570
192240	Container Movement - Customs	3,578,699	5,362,828	4,900,000	3,491,490	1,408,510-
192241	Container Fees - Freeport Customs	222,715	167,251	180,400	206,950	26,550
192250	Other Customs Charges	374,620	170,568	115,500	262,695	147,195
192252	Customs Royalties	1,413,718	1,322,583	1,459,500	1,501,840	42,340
192270	Customs Boarding Fees-Pleasure Vessels under 35 feet.	1,016,130	711,875	825,000	903,930	78,930
192271	Customs Boarding Fees-Pleasure Vessels 35 feet & over	2,388,452	1,967,721	2,200,000	2,284,745	84,745
192280	Customs Processing Fee	0	0	0	20,000,000	20,000,000
192290	Environmental Levy	0	0	0	11,000,000	11,000,000
SUB-TO	OTAL CUSTOMS DEPARTMENT	10,230,249	10,841,730	13,955,975	44,799,425	30,843,450



ITEM		REVENUE (PROVISIONAL)	REVENUE (PROVISIONAL)	ORIGINAL FORECASTED REVENUE	FORECASTED REVENUE	
NO.	TITLE OF ITEM	2010/2011 \$	2011/2012 \$	2012/2013 \$	2013/2014 \$	VARIANCE \$
25 MAGISTR	RATES' COURTS					
191410 Transo	cript of Court Proceeds	2,465	3,117	2,730	2,690	40-
191420 Fees f	or Courts and Offices	72,008	58,528	52,500	86,315	33,815
191430 Fines	and Service Charges	2,573,292	2,891,630	2,665,000	4,455,600	1,790,600
SUB-TOTAL	MAGISTRATES' COURTS	2,647,765	2,953,275	2,720,230	4,544,605	1,824,375
29 MINISTRY	Y OF NATIONAL SECURITY					
197710 Securi	ity Guards and Inquiries	65,712	60,950	76,000	76,000	0
197720 Cinem	nas and Theaters	8,800	1,400	8,100	8,100	0
SUB-TOTAL	MINISTRY OF NATIONAL SECURITY	74,512	62,350	84,100	84,100	0
30 DEPARTN	IENT OF IMMIGRATION					
191391 Immig	gration Fees	40,309,737	40,440,915	41,000,000	41,372,130	372,130
191392 Natura	alisation Fees	181,831	359,894	170,330	213,345	43,015
191393 Reside	ency Fees	1,504,640	1,874,018	1,865,500	1,483,550	381,950-
191394 Work	& Resident Permit Fees	3,610,774	3,609,277	3,870,000	2,995,750	874,250-



		REVENUE (PROVISIONAL)	REVENUE (PROVISIONAL)	ORIGINAL FORECASTED REVENUE	FORECASTED REVENUE	
ITEM NO.	TITLE OF ITEM	2010/2011 \$	2011/2012 \$	2012/2013 \$	2013/2014 \$	VARIANCE \$
30 DEPAR	TMENT OF IMMIGRATION					
191395 Ho	meowner Card	11,975	15,050	15,225	9,340	5,885-
191396 Ho	meowner Card Processing Fee	10,300	8,650	10,350	5,450	4,900-
192800 Im	migration Inspection	129,414	114,075	75,000	136,875	61,875
SUB-TOTA	L DEPARTMENT OF IMMIGRATION	45,758,671	46,421,879	47,006,405	46,216,440	789,965-
31 ROYAI	L BAHAMAS POLICE FORCE					
191210 Ch	aracter Reference	324,562	319,261	337,080	367,450	30,370
191220 Fir	earms Certificate	549,818	599,898	646,600	1,304,830	658,230
195300 Re	venue From Towing Service	19,980	6,540	10,080	1,020	9,060-
SUB-TOTA	L ROYAL BAHAMAS POLICE FORCE	894,360	925,699	993,760	1,673,300	679,540
33 MINIST	TRY OF WORKS & URBAN DEVELOPMENT					
192410 Fee	es - Subdivision	17,058	61,312	62,000	8,940	53,060-
192420 Fee	es - Building Permit	1,012,694	1,510,107	1,524,750	1,492,250	32,500-
192440 Oth	ner Ministry of Works Charges	2,275,419	1,965,283	2,911,220	744,675	2,166,545-



ITEM		REVENUE (PROVISIONAL)	REVENUE (PROVISIONAL)	ORIGINAL FORECASTED REVENUE	FORECASTED REVENUE	
NO.	TITLE OF ITEM	2010/2011 \$	2011/2012 \$	2012/2013 \$	2013/2014 \$	VARIANCE \$
SUB-TOTAL	MINISTRY OF WORKS & URBAN DEVELOPMENT	3,305,171	3,536,702	4,497,970	2,245,865	2,252,105-
38 MINISTE	RY OF EDUCATION, SCIENCE AND TECHNOLOGY					
194200 Educ	cation Fees and Charges	752,107	743,282	763,625	805,050	41,425
SUB-TOTAL	MINISTRY OF EDUCATION, SCIENCE AND TECHNOLOGY	752,107	743,282	763,625	805,050	41,425
43 MINISTR	RY OF SOCIAL SERVICES					
197160 Fees	- Residential Care	0	0	0	1,800	1,800
SUB-TOTAL	MINISTRY OF SOCIAL SERVICES	0	0	0	1,800	1,800
47 MINISTR	RY OF YOUTH, SPORTS & CULTURE					
192140 Othe	r Fees and Income	42,235	78,420	50,000	55,000	5,000
SUB-TOTAL	MINISTRY OF YOUTH, SPORTS & CULTURE	42,235	78,420	50,000	55,000	5,000



ITEM NO.	TITLE OF ITEM	REVENUE (PROVISIONAL) 2010/2011 \$	REVENUE (PROVISIONAL) 2011/2012 \$	ORIGINAL FORECASTED REVENUE 2012/2013 \$	FORECASTED REVENUE 2013/2014 \$	VARIANCE \$
48 DEI	PARTMENT OF LABOUR					
	Labour Certificates Fees	95,637	82,680	82,950	91,200	8,250
SUB-T(OTAL DEPARTMENT OF LABOUR	95,637	82,680	82,950	91,200	8,250
53 POI	RT DEPARTMENT					
192510	Tonnage Dues	1,821,758	1,558,025	1,537,500	1,565,120	27,620
192520	Wharf Dues & Port Dues	2,857,282	3,380,648	3,484,500	3,553,490	68,990
192530	Earnings of Government Tenders & Tugs	65,519	278,423	315,000	214,200	100,800-
192560	Other Port Charges	350,951	228,985	214,500	194,660	19,840-
192570	Private Piers/Abutments/Docks New Providence	196,379	256,114	241,390	274,965	33,575
192580	Private Piers/Abutments/Docks Family Islands	381,708	190,277	351,795	353,000	1,205
197610	Boat Licence - Commercial (Boat Registration Act)	600,107	765,121	570,290	588,955	18,665
197620	Marine Licence	44,087	48,952	47,250	34,470	12,780-
197640	Boat Licence - Private (Water Ski & Skiing Motor Boat)	209,061	231,863	199,500	159,525	39,975-
197650	Foreign Boat Registration - Commercial	24,925	5,000	15,000	50,160	35,160



ITEM	REVENUE (PROVISIONAL)	REVENUE (PROVISIONAL)	ORIGINAL FORECASTED REVENUE	FORECASTED REVENUE	
NO. TITLE OF ITEM	2010/2011 \$	2011/2012 \$	2012/2013 \$	2013/2014 \$	VARIANCE \$
SUB-TOTAL PORT DEPARTMENT	6,551,777	6,943,408	6,976,725	6,988,545	11,820
57 DEPARTMENT OF AGRICULTURE					
192610 Fees - Slaughtering & Processing of Livestock	3,398	2,027	2,040	2,920	880
192620 Fees - Land Preparation	25,856	10,645	16,375	19,525	3,150
192630 Agricultural Import Permits	123,747	118,153	110,250	90,555	19,695-
192650 Other Agricultural Charges	27,251	12,993	15,400	26,940	11,540
SUB-TOTAL DEPARTMENT OF AGRICULTURE	180,252	143,818	144,065	139,940	4,125-
58 DEPARTMENT OF MARINE RESOURCES					
197810 Fishing Licence and Permits	231,901	86,690	94,500	92,750	1,750-
SUB-TOTAL DEPARTMENT OF MARINE RESOURCES	231,901	86,690	94,500	92,750	1,750-
65 DEPARTMENT OF ENVIRONMENTAL HEALTH SER	VICES				
193210 Environmental Fees	4,380	16,476	10,000	10,000	0
193220 Garbage Disposal	0	7,400	0	4,000	4,000



		REVENUE (PROVISIONAL)	REVENUE (PROVISIONAL)	ORIGINAL FORECASTED REVENUE	FORECASTED REVENUE	
ITEM NO.	TITLE OF ITEM	2010/2011 \$	2011/2012 \$	2012/2013 \$	2013/2014 \$	VARIANCE \$
65 DEPA	RTMENT OF ENVIRONMENTAL HEALTH SERVICES					
193230 Ir	nspection Fees	233,995	183,948	183,750	100,860	82,890-
193240 V	Vector Treatment Fees	22,863	33,505	31,000	20,000	11,000-
193250 L	aboratory Fees	2,607	2,058	2,625	500	2,125-
193260 O	Other Environmental Health Fees	12,735	12,881	14,000	550	13,450-
SUB-TOT	AL DEPARTMENT OF ENVIRONMENTAL HEALTH SERVICES	276,580	256,268	241,375	135,910	105,465-
66 DEPA	RTMENT OF PUBLIC HEALTH					
193130 F	See- Health - Out Patient Care	473,696	443,063	462,000	472,285	10,285
193410 F	Sees - Public Health	661,099	677,239	619,500	610,150	9,350-
SUB-TOT	CAL DEPARTMENT OF PUBLIC HEALTH	1,134,795	1,120,302	1,081,500	1,082,435	935
67 MINIS	STRY OF TOURISM					
197510 H	Iotel Licences	85,813	78,654	35,275	35,270	5-
197550 T	Time Sharing Occupancy Fee	444,267	569,050	575,000	446,070	128,930-
SUB-TOT	CAL MINISTRY OF TOURISM	530,080	647,704	610,275	481,340	128,935-



THEN		REVENUE (PROVISIONAL)	REVENUE (PROVISIONAL)	ORIGINAL FORECASTED REVENUE	FORECASTED REVENUE	
ITEM NO.	TITLE OF ITEM	2010/2011 \$	2011/2012 \$	2012/2013 \$	2013/2014 \$	VARIANCE \$
72 MINISTRY OF THE ENVIRONMENT & HOUSING						
192920 Gate Receipts		24,700	6,464	5,250	14,280	9,030
SUB-TOTAL MINISTRY OF THE ENVIRONMENT & HOUSING		24,700	6,464	5,250	14,280	9,030
19 HEADS NOT	REPEATED					
199999 Items not	t Repeated	7,337,727	5,093,868	1,391,000	0	1,391,000-
SUB-TOTAL HEADS NOT REPEATED		7,337,727	5,093,868	1,391,000	0	1,391,000-



ITEM NO.	TITLE OF ITEM	REVENUE (PROVISIONAL) 2010/2011	REVENUE (PROVISIONAL) 2011/2012	ORIGINAL FORECASTED REVENUE 2012/2013	FORECASTED REVENUE 2013/2014	VARIANCE
		\$	\$	\$	\$	\$
TOTAL FOR Fees and Service Charges		164,506,487	184,741,797	196,231,215	255,613,010	59,381,795

OTHER TREASURY FEES AND INCOME

These fees consist of a variety of miscellaneous fees collected by

the Treasury.

BUSINESS LICENCE FEES

All individuals and companies conducting businesses are required to

possess a valid business licence. An annual fee is levied which is

based on the turnover. Businesses with an annual turnover of \$50,000

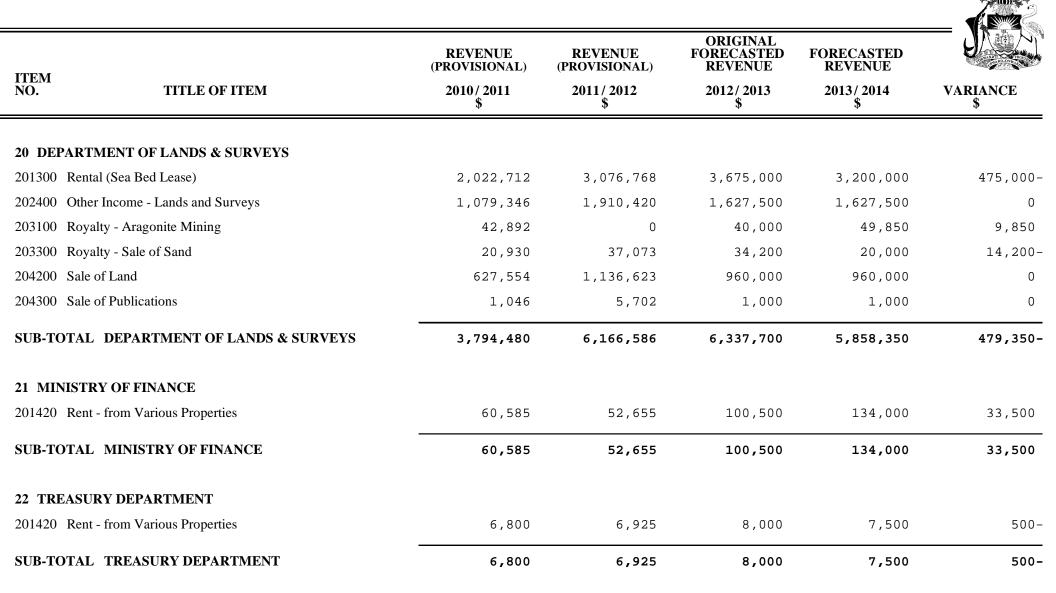
or less pay \$100 per annum.

IMMIGRATION FEES

Immigration fees are based on a scale depending on the category of employment.

NET INCREASE 59,381,795

HEAD 20 Revenue from Government Property						
ITEM	REVENUE (PROVISIONAL)	REVENUE (PROVISIONAL)	ORIGINAL FORECASTED REVENUE	FORECASTED REVENUE		
NO. TITLE OF ITEM	2010/2011 \$	2011/2012 \$	2012/2013 \$	2013/2014 \$	VARIANCE \$	
05 DEPARTMENT OF PUBLIC SERVICE						
201100 Rent - Official Quarters & Utilities	4,223	3,000	3,000	3,000	0	
SUB-TOTAL DEPARTMENT OF PUBLIC SERVICE	4,223	3,000	3,000	3,000	0	
06 CABINET OFFICE						
204300 Sale of Publications	132,556	89,453	120,690	83,950	36,740-	
SUB-TOTAL CABINET OFFICE	132,556	89,453	120,690	83,950	36,740-	
13 MINISTRY OF FOREIGN AFFAIRS & IMMIGRATION						
201200 Rental - Autec Agreement	11,050,000	11,271,000	11,271,000	11,271,000	0	
SUB-TOTAL MINISTRY OF FOREIGN AFFAIRS & IMMIGRATION	11,050,000	11,271,000	11,271,000	11,271,000	0	
19 DEPARTMENT OF PHYSICAL PLANNING						
203400 Royalty - Conservation & Protection of Landscape	3,832	13,500	14,175	2,650	11,525-	
SUB-TOTAL DEPARTMENT OF PHYSICAL PLANNING	3,832	13,500	14,175	2,650	11,525-	

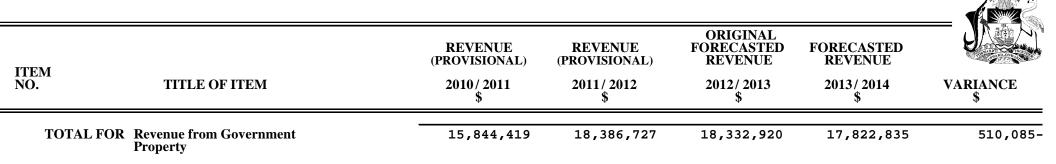


ITEM		REVENUE (PROVISIONAL)	REVENUE (PROVISIONAL)	ORIGINAL FORECASTED REVENUE	FORECASTED REVENUE	
NO.	TITLE OF ITEM	2010/2011 \$	2011/2012 \$	2012/2013 \$	2013/2014 \$	VARIANCE \$
23 CUSTOMS	DEPARTMENT					
201420 Rent -	from Various Properties	114,794	121,282	110,000	110,750	750
SUB-TOTAL	CUSTOMS DEPARTMENT	114,794	121,282	110,000	110,750	750
24 DEPARTM	ENT OF STATISTICS					
204300 Sale of	Publications	948	408	1,100	90	1,010-
SUB-TOTAL	DEPARTMENT OF STATISTICS	948	408	1,100	90	1,010-
29 MINISTRY	OF NATIONAL SECURITY					
203500 Nationa	al Flag & Coat of Arms	100	180	280	280	0
SUB-TOTAL	MINISTRY OF NATIONAL SECURITY	100	180	280	280	0
30 DEPARTM	ENT OF IMMIGRATION					
204900 Sale of	Immigration Cards	4,518	21,448	15,750	16,575	825
SUB-TOTAL	DEPARTMENT OF IMMIGRATION	4,518	21,448	15,750	16,575	825

ITEM		REVENUE (PROVISIONAL)	REVENUE (PROVISIONAL)	ORIGINAL FORECASTED REVENUE	FORECASTED REVENUE	
NO.	TITLE OF ITEM	2010/2011 \$	2011/2012 \$	2012/2013 \$	2013/2014 \$	VARIANCE \$
27 DEDADTME	ENT OF ARCHIVES					
37 DEPARTME	INT OF ARCHIVES					
204300 Sale of F	Publications	16,784	15,452	17,600	17,700	100
SUB-TOTAL D	EPARTMENT OF ARCHIVES	16,784	15,452	17,600	17,700	100
45 DEPARTME	ENT OF HOUSING					
202300 Income Property	Government Owned Houses and	180,273	148,237	157,500	158,150	650
204700 Sale of H	House Plans	7,477	5,596	4,725	5,240	515
SUB-TOTAL D	EPARTMENT OF HOUSING	187,750	153,833	162,225	163,390	1,165
47 MINISTRY	OF YOUTH, SPORTS & CULTURE					
201420 Rents Fr	om Various Properties	49,192	26,646	25,000	25,000	0
SUB-TOTAL M C	IINISTRY OF YOUTH, SPORTS & ULTURE	49,192	26,646	25,000	25,000	0
51 POST OFFIC	CE DEPARTMENT					
201500 Rent - G	overnment Corporation	7,800	12,100	10,800	10,800	0



ITEM NO.	TITLE OF ITEM	REVENUE (PROVISIONAL) 2010/2011 \$	REVENUE (PROVISIONAL) 2011/2012 \$	ORIGINAL FORECASTED REVENUE 2012/2013 \$	FORECASTED REVENUE 2013/2014 \$	VARIANCE \$
SUB-TOTAL PC	OST OFFICE DEPARTMENT	7,800	12,100	10,800	10,800	0
53 PORT DEPA	RTMENT					
204500 Sale of W	Vater to Ships	77,776	76,937	88,000	71,400	16,600-
SUB-TOTAL PC	DRT DEPARTMENT	77,776	76,937	88,000	71,400	16,600-
56 MINISTRY O	DF AGRICULTURE, MARINE RESOURCES & LA	OCAL GOVERNME	NT			
201420 Rent - fro	m Various Properties	4,300	3,600	5,100	2,900	2,200-
206100 Lease of A	Agricultural Land	43,642	44,288	42,000	43,500	1,500
SUB-TOTAL MI M	INISTRY OF AGRICULTURE, ARINE RESOURCES & LOCAL	47,942	47,888	47,100	46,400	700-
20 HEADS NOT	REPEATED					
209999 Items not	Repeated	284,339	307,434	0	0	0
SUB-TOTAL HI	EADS NOT REPEATED	284,339	307,434	0	0	0



RENT-AUTEC AGREEMENT

There exists an Agreement between the Government of The Bahamas and The

United States of America for the use of certain land, and sea rights,

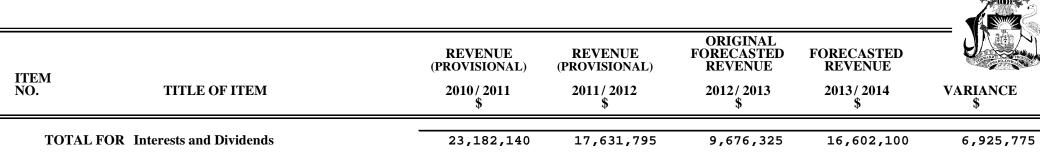
situated off the coast of Andros for which an annual rent is paid.

NET INCREASE 510,085-

HEAD 21 Interests and Dividends

				ORIGINAL		
ITEM		REVENUE (PROVISIONAL)	REVENUE (PROVISIONAL)	FORECASTED REVENUE	FORECASTED REVENUE	
NO.	TITLE OF ITEM	2010/2011 \$	2011/2012 \$	2012/2013 \$	2013/2014 \$	VARIANCE \$
21 MINISTRY OF F	INANCE					
211700 Surplus Funds	s - Statutory Entities	0	0	0	500,000	500,000
SUB-TOTAL MINISTRY OF FINANCE		0	0	0	500,000	500,000
22 TREASURY DEP	ARTMENT					
211400 Bahamas Mar	itime Authority	4,820,543	2,794,595	4,000,000	4,068,000	68,000
211600 Government I (A/R)	Loans - Interest Revenue	63,753	53,049	65,000	42,000	23,000-
212200 Income - Crow	vn Agent	9	2,794	2,500	100	2,400-
213100 Dividends - B Company	ahamas Telecommunications	10,448,557	14,349,893	5,000,000	11,467,000	6,467,000
213300 Dividends - B	ank of The Bahamas	562,500	187,500	357,000	200,000	157,000-
213600 Dividends - C	able Bahamas	308,965	231,724	231,725	325,000	93,275
SUB-TOTAL TREAS	SURY DEPARTMENT	16,204,327	17,619,555	9,656,225	16,102,100	6,445,875
21 HEADS NOT REP	PEATED					
219999 Items not Rep	eated	6,977,813	12,240	20,100	0	20,100-
SUB-TOTAL HEAD	S NOT REPEATED	6,977,813	12,240	20,100	0	20,100-

HEAD	21	Interests and Dividends
------	----	--------------------------------



NET INCREASE 6,925,775

HEAD 22 Re-imbursement and Loan Repayment

ITEM		REVENUE (PROVISIONAL)	REVENUE (PROVISIONAL)	ORIGINAL FORECASTED REVENUE	FORECASTED REVENUE	
NO.	TITLE OF ITEM	2010/2011 \$	2011/2012 \$	2012/2013 \$	2013/2014 \$	VARIANCE \$
05 DEPARTMENT O	F PUBLIC SERVICE					
	t- Teachers/Nurses Insurance	0	0	0	2,200,000	2,200,000
222920 Reimbursemen	t - NIB	0	0	0	50,000	50,000
SUB-TOTAL DEPAR	TMENT OF PUBLIC SERVICE	0	0	0	2,250,000	2,250,000
22 TREASURY DEPA	RTMENT					
222300 Reimbursemen In-service Awa	t - Scholarships & rd	41,369	40,688	40,000	50,000	10,000
SUB-TOTAL TREAS	URY DEPARTMENT	41,369	40,688	40,000	50,000	10,000
22 HEADS NOT REP	EATED					
229999 Items not Repe	ated	875	62,059	10,000	0	10,000-
SUB-TOTAL HEADS	NOT REPEATED	875	62,059	10,000	0	10,000-

ITEM NO.	TITLE OF ITEM	REVENUE (PROVISIONAL) 2010/2011 \$	REVENUE (PROVISIONAL) 2011/2012 \$	ORIGINAL FORECASTED REVENUE 2012/2013 \$	FORECASTED REVENUE 2013/2014 \$	VARIANCE
TOTAL F	OR Re-imbursement and Loan Repayment	42,244	102,747	50,000	2,300,000	2,250,000

HEAD 22 Re-imbursement and Loan Repayment

NET INCREASE 2,250,000

HEAD 23 Services of a Commercial Nature

ITEM	REVENUE (PROVISIONAL)	REVENUE (PROVISIONAL)	ORIGINAL FORECASTED REVENUE	FORECASTED REVENUE	
NO. TITLE OF II	TEM 2010/2011 \$	2011/2012 \$	2012/2013 \$	2013/2014 \$	VARIANCE \$
51 POST OFFICE DEPARTMENT					
	1 140 044	1 1 7 1 7 0 4	1 1 5 5 000	1 051 000	104 000
233110 Sale of Stamps	1,143,344	1,171,704	1,155,000	1,051,000	104,000-
233120 Receipts of Postal Meters	1,217,763	1,719,073	1,675,000	1,315,000	360,000-
233220 Payment for Foreign Mail Deliv	very 47,119	64,968	150,000	418,000	268,000
233310 Rent of Private Letter Boxes	1,100,960	1,096,028	1,102,500	1,112,900	10,400
233320 Receipts in Cash for Repayment	t 86,493	181,190	183,750	157,860	25,890-
233400 Commission on Postal Money C	Orders 370,848	368,202	393,750	266,600	127,150-
233500 Miscellaneous Postal Revenue	89,392	71,395	69,300	97,800	28,500
SUB-TOTAL POST OFFICE DEPAR	TMENT 4,055,919	4,672,560	4,729,300	4,419,160	310,140-
52 DEPARTMENT OF CIVIL AVIAT	ΓΙΟΝ				
234110 Rent - Airports	137,800	208,876	157,420	168,345	10,925
234120 Licences - Airports	72,879	103,661	96,015	82,300	13,715-
234130 Concessions - Airports	41,371	46,423	43,660	39,850	3,810-
234140 Advertising - Airports	0	3,050	1,630	2,450	820
234210 Landing Fees - Airports	577,065	617,609	605,695	662,585	56,890
234220 Air Regulatory Bonded Fees - A	Airports 51,078	81,412	77,000	66,755	10,245-

HEAD 23 Services of a Commercial Nature

		REVENUE (PROVISIONAL)	REVENUE (PROVISIONAL)	ORIGINAL FORECASTED REVENUE	FORECASTED REVENUE	
ITEM NO.	TITLE OF ITEM	2010/2011 \$	2011/2012 \$	2012/2013 \$	2013/2014 \$	VARIANCE \$
52 DEPARTME	ENT OF CIVIL AVIATION					
234230 Refuelin	g Royalty - Airports	123,403	124,790	115,000	111,450	3,550-
234300 Miscella	neous - Airport Fees	20,266	11,264	37,490	8,760	28,730-
234400 Security	Charges - Airports	37,096	517,830	481,950	669,230	187,280
SUB-TOTAL D	EPARTMENT OF CIVIL AVIATION	1,060,958	1,714,915	1,615,860	1,811,725	195,865
57 DEPARTME	ENT OF AGRICULTURE					
232100 Proceeds	s - Sale of Livestock	51,382	28,076	32,155	30,130	2,025-
232200 Sale of A	Animal Feed	267,581	189,085	200,380	253,870	53,490
232300 Proceed	s - Packing House	17,980	18,574	12,180	16,870	4,690
232400 Sale of I	Produce	402,586	262,698	252,000	250,820	1,180-
SUB-TOTAL D	EPARTMENT OF AGRICULTURE	739,529	498,433	496,715	551,690	54,975
23 HEADS NOT	T REPEATED					
239999 Items no	t Repeated	926,098	398,706	422,235	0	422,235-
SUB-TOTAL H	EADS NOT REPEATED	926,098	398,706	422,235	0	422,235-

ITEM NO.	TITLE OF ITEM	REVENUE (PROVISIONAL) 2010/ 2011	REVENUE (PROVISIONAL) 2011/2012	ORIGINAL FORECASTED REVENUE 2012/2013	FORECASTED REVENUE 2013/2014	VARIANCE
TOTAL F	FOR Services of a Commercial Nature	\$6,782,504	\$	\$	\$ 6,782,575	\$

HEAD 23 Services of a Commercial Nature

NET INCREASE 481,535-



HEAD 25 Capital Revenue

ITEM NO.	TITLE OF ITEM	REVENUE (PROVISIONAL) 2010/2011 \$	REVENUE (PROVISIONAL) 2011/2012 \$	ORIGINAL FORECASTED REVENUE 2012/2013 \$	FORECASTED REVENUE 2013/2014 \$	VARIANCE \$
25 HEADS NO 259999 Items r	DT REPEATED not Repeated	203,731,170	87,329,388	0	0	0
SUB-TOTAL	HEADS NOT REPEATED	203,731,170	87,329,388	0	0	0

HEAD	25	Capital Revenue
------	----	------------------------

ITEM NO.	TITLE OF ITEM	REVENUE (PROVISIONAL) 2010/2011 \$	REVENUE (PROVISIONAL) 2011/2012 \$	ORIGINAL FORECASTED REVENUE 2012/2013 \$	FORECASTED REVENUE 2013/2014 \$	VARIANCE \$
TOTAL F	FOR Capital Revenue	203,731,170	87,329,388	0	0	0

NET INCREASE 0



ITEM		REVENUE (PROVISIONAL)	REVENUE (PROVISIONAL)	ORIGINAL FORECASTED REVENUE	FORECASTED REVENUE	
NO.	TITLE OF ITEM	2010/2011 \$	2011/2012 \$	2012/2013 \$	2013/2014 \$	VARIANCE \$
21 MINISTD	Y OF FINANCE					
21 WIINISTK	I OF FINANCE					
602790 People's Republic of China		0	0	0	5,000,000	5,000,000
602800 IDB/I	EU/CDB Technical Assistance	0	0	2,000,000	3,000,000	1,000,000
SUB-TOTAL	MINISTRY OF FINANCE	0	0	2,000,000	8,000,000	6,000,000
26 HEADS N	OT REPEATED					
269999 Items	not Repeated	50,000	152,492	1,300,000	0	1,300,000-
SUB-TOTAL	HEADS NOT REPEATED	50,000	152,492	1,300,000	0	1,300,000-

		REVENUE (PROVISIONAL)	REVENUE (PROVISIONAL)	ORIGINAL FORECASTED REVENUE	FORECASTED REVENUE	
ITEM NO.	TITLE OF ITEM	2010/2011 \$	2011/2012 \$	2012/2013 \$	2013/2014 \$	VARIANCE \$
TOTAL	L FOR Grants	50,000	152,492	3,300,000	8,000,000	4,700,000

HEAD 26 Grants

NET INCREASE 4,700,000



HEAD 27 Proceeds from Borrowings



ITEM		REVENUE (PROVISIONAL)	REVENUE (PROVISIONAL)	ORIGINAL FORECASTED REVENUE	FORECASTED REVENUE	
NO.	TITLE OF ITEM	2010/2011 \$	2011/2012 \$	2012/2013 \$	2013/2014 \$	VARIANCE \$
01 MIN						
21 MIN	IISTRY OF FINANCE					
704300	IDB 1320/OC-BH New Providence Transport Programme	0	0	77,000,000	15,000,000	62,000,000-
704340	Social Safety Net Reform	0	0	3,000,000	1,500,000	1,500,000-
705100	ACQUIS.OF PATROL CRAFT-DEFENCE	0	0	0	26,500,000	26,500,000
707400	CDB Family Island Project	0	2,642,036	0	1,500,000	1,500,000
707500	Chinese Con. Loan (Airport Road)	0	0	20,000,000	5,000,000	15,000,000-
707501	BH-L1027-Air Transport	0	15,000,000	33,000,000	2,000,000	31,000,000-
707600	Trade Sector Support	0	0	6,000,000	4,000,000	2,000,000-
SUB-TC	DTAL MINISTRY OF FINANCE	0	17,642,036	139,000,000	55,500,000	83,500,000-
22 TRE	CASURY DEPARTMENT					
704240	Financing Required	234,993,200	170,635,900	512,205,424	465,758,763	46,446,661-
SUB-TC	DTAL TREASURY DEPARTMENT	234,993,200	170,635,900	512,205,424	465,758,763	46,446,661-

HEAD 27 Proceeds from Borrowings

ITEM NO.	TITLE OF ITEM	REVENUE (PROVISIONAL) 2010/2011 \$	REVENUE (PROVISIONAL) 2011 / 2012 \$	ORIGINAL FORECASTED REVENUE 2012/2013 \$	FORECASTED REVENUE 2013/2014 \$	VARIANCE
	OT REPEATED not Repeated	53,848,854	67,464,579	18,000,000	0	18,000,000-
SUB-TOTAL	HEADS NOT REPEATED	53,848,854	67,464,579	18,000,000	0	18,000,000-

HEAD 27 Proceeds from Borrowings

		REVENUE (PROVISIONAL)	REVENUE (PROVISIONAL)	ORIGINAL FORECASTED REVENUE	FORECASTED REVENUE	
ITEM NO.	TITLE OF ITEM	2010 / 2011 \$	2011/2012 \$	2012/2013 \$	2013/2014 \$	VARIANCE \$
TOTAL	FOR Proceeds from Borrowings	288,842,054	255,742,515	669,205,424	521,258,763	147,946,661-

NET INCREASE 147,946,661-

REVENUE 2013/2014 ORIGINAL **REVENUE** (PROVISIONAL) FORECASTED REVENUE FORECASTED REVENUE REVENUE (PROVISIONAL) ITEM TITLE OF ITEM 2013/2014 VARIANCE 2010/2011 2011/2012 2012/2013 NO. \$ \$ \$ \$ \$ **GRAND TOTAL ALL REVENUE** 1,944,616,146 1,775,359,164 2,223,166,054 2,033,145,178 190,020,876-